

☆  $\stackrel{\wedge}{\Rightarrow}$ 

☆ ☆

☆

 $\stackrel{\wedge}{\Rightarrow}$ 

 $\stackrel{\wedge}{\Rightarrow}$ 

 $\stackrel{\wedge}{\Rightarrow}$ 

 $\stackrel{\wedge}{\Rightarrow}$ 

☆

 $\stackrel{\wedge}{\Longrightarrow}$ 

 $\stackrel{\wedge}{\Rightarrow}$ 

 $\stackrel{\wedge}{\Longrightarrow}$ 

 $\stackrel{\wedge}{\Rightarrow}$  $\stackrel{\wedge}{\Rightarrow}$ 

☆

☆  $\stackrel{\wedge}{\Rightarrow}$ 

☆

☆

 $\stackrel{\wedge}{\Rightarrow}$  $\stackrel{\wedge}{\Rightarrow}$ 

☆

 $\stackrel{\wedge}{\Rightarrow}$ 

 $\stackrel{\wedge}{\boxtimes}$ 

☆  $\stackrel{\wedge}{\Rightarrow}$ 

 $\stackrel{\wedge}{\Rightarrow}$ ☆

 $\stackrel{\wedge}{\Rightarrow}$  $\stackrel{\wedge}{\Rightarrow}$ ☆  $\stackrel{\wedge}{\Rightarrow}$ 

 $\stackrel{\wedge}{\Rightarrow}$ ☆

☆

☆

### RAMANUJAN GLOBAL SCHOOL, MANESAR

### Winter Holiday homework

Class- 4th

☆

☆

☆

☆

☆ ☆

 $\stackrel{\wedge}{\Rightarrow}$ ☆

☆ ☆

☆

☆

☆

☆

 $\stackrel{\wedge}{\Rightarrow}$ 

☆

☆

☆

☆

 $\stackrel{\wedge}{\Rightarrow}$ 

☆

☆

 $\stackrel{\wedge}{\Rightarrow}$ 

☆

☆  $\stackrel{\wedge}{\Rightarrow}$ 

☆

Dear student,

Holidays are integral parts of a student's life. It is a time to explore and a time to learn in different ways. When holidays are given a meaningful direction, it results in a productive and enjoyable time. Let's ause these holidays to pursue some hobbies and apply our minds creatively to learn new things and to bring ☆a change in the environment, in our individual way.

#### ★GENERAL INSTRUCTIONS TO BE FOLLOWED WHILE DOING HOMEWORK:

- ★ 1. Take a printout of the holiday homework worksheet.
  - 2. Homework will be assessed for the neat handwriting, presentation, creativity and submission of the work on time.
- ★ 3. Parents can be facilitator at home. However, the work should be done independently by the child in his/her handwriting.

### **English**

- a) Read Ch-10.
- b) Learn word meaning and Q/A of chapter -7, 8 and Poem (The Rum Tum Tugger).
- c) Write and learn page no.- 71 (1 to 10) Synonyms in NB. (English Gr.)
- d) Write and learn page no.- 72 (1 to 10) Antonyms in NB. (English Gr.)
- e) Write and learn page no.-73 (1 to 10) Homophones in NB. (English Gr.)
- f) Learn an application to the principal for fee concession and essay on Mahatma Gandhi, Rainy season.

#### Hindi

- क) पाठ-14 पढें व शब्दार्थ कॉपी में लिखे व याद करे।
- ख) पाठ -12 और13 के प्रश्नोत्तर याद करे।
- ग) पाठ -13.14 और 15 का दोहराव करे।(हिंदी व्याकरण)
- घ) पेज न.-65 में दिए गए पत्र कॉपी में लिखे व याद करे। (हिंदी व्याकरण)
- ङ) महात्मा गांधी और गणतंत्र दिवस शीर्षक पर निबंध याद करे। (हिंदी व्याकरण)

### **Mathematics**

- Do practice of unit -15 to 17 in rough notebook. a)
- Learn tables 2 to 20. b)
- Draw types of polygons and name them on A-4 size sheet.
- Do practice of some addition, subtraction, multiplication & division in rough notebook.



 $\stackrel{\wedge}{\Rightarrow}$ 

☆

 $\stackrel{\wedge}{\Rightarrow}$ 

☆

☆☆

☆

☆ ☆

 $\stackrel{\wedge}{\Rightarrow}$ 

 $\stackrel{\wedge}{\Rightarrow}$ 

☆

☆

 $\stackrel{\wedge}{\Rightarrow}$ 

 $\stackrel{\wedge}{\Rightarrow}$ 

 $\stackrel{\wedge}{\Rightarrow}$ 

☆

☆

 $\stackrel{\wedge}{\boxtimes}$ 

☆

 $\stackrel{\wedge}{\Rightarrow}$ 

☆

 $\stackrel{\wedge}{\Rightarrow}$ 

☆

☆

 $\stackrel{\wedge}{\Rightarrow}$ 

☆☆

☆

 $\stackrel{\wedge}{\boxtimes}$ 

☆

 $\stackrel{\wedge}{\boxtimes}$ 

 $\stackrel{\wedge}{\Rightarrow}$ 

☆

### <u>E.V.S.</u>

☆

☆

☆☆

☆

☆

☆

 $\stackrel{\wedge}{\Rightarrow}$ 

☆

☆

☆

**☆ ☆** 

☆

☆

☆

 $\stackrel{\wedge}{\Rightarrow}$ 

 $\stackrel{\wedge}{\Rightarrow}$ 

☆

☆

☆

☆

☆

 $\stackrel{\wedge}{\Rightarrow}$ 

 $\stackrel{\wedge}{\Rightarrow}$ 

☆

☆

 $\stackrel{\wedge}{\Rightarrow}$ 

☆ ☆ ☆

☆☆

 $\stackrel{\wedge}{\Longrightarrow}$ 

 $\stackrel{\wedge}{\sim}$ 

 $\stackrel{\wedge}{\Rightarrow}$ 

☆ ☆ ☆

☆

 $\stackrel{\wedge}{\Rightarrow}$ 

☆

☆

- a) Read Ch-18 and write part-A in notebook.
- b) Learn book exercise and Q/A of Ch-15, 16 and 17.
- c) Draw water cycle in A4 sheet.

#### G.K

- a) Learn ch-31 to 37.
- b) Do page no.- 63, 64 and Model paper-1 and 2.

### **Computer**

a) Read Ch-8 and learn book exercise, Q/A of Ch-6, 7.

### **Activity**

- a) Make a beautiful New Year card.
- b) Make a wall hanging from waste materials.

NOTE-: Winter break will start from 31<sup>st</sup> December 2024 to 15<sup>th</sup> January 2025 from classes Pre-Nursery to 7th.

School will reopen on Thursday,16<sup>th</sup> January 2025 as usual time. During winter vacation, the school reception will open from 8:30 a.m to 1:30 p.m so, kindly submit the fee for the month of January.



☆

 $\stackrel{\cdot}{\not\sim}$  $\stackrel{\wedge}{\Rightarrow}$ 

> ☆  $\stackrel{\wedge}{\Rightarrow}$

> ☆

☆

 $\stackrel{\wedge}{\simeq}$ 

☆

 $\stackrel{\wedge}{\Rightarrow}$ ☆

☆ ☆

☆ ☆

☆ ☆

☆

 $\stackrel{\wedge}{\bowtie}$ ☆

☆ ☆

☆ ☆

☆  $\stackrel{\wedge}{\boxtimes}$ ☆ ☆

☆ ☆ ☆ ☆ ☆

☆ ☆ ☆ ☆ ☆ ☆ ☆ ☆ ☆

☆ ☆ ☆  $\stackrel{\wedge}{\boxtimes}$ ☆ ☆ ☆ ☆

☆

☆



☆

☆

☆ ☆

☆

☆

☆ ☆

 $\stackrel{\wedge}{\square}$ 

☆

☆ ☆

☆ ☆

☆ ☆

☆

☆

☆ ☆

☆ ☆

☆ ☆

☆ ☆ ☆

☆ ☆

☆

☆

☆

## निम्नलिखित संज्ञा शब्दों को छाँटकर उचित स्थान पर लिखिए-

लालिकला, सचिन, रमन, अच्छाई, फूल, मोहन, गर्व, फल, कुतुबमीनार, निराशा, कंप्यूटर, सेलफ़ोन, सफलता, कुर्सी, कल्पना, मिठास, नदी, कार, मुंबई, शाहरुख, लड़ाई, अमेरिका, अनीता, हरिद्वार

	- व्यक्ति सचिन	वस्तु फूल	स्थान लालिकला	भाव अच्छाई
3				
3				
प्रत	 येक के दो-दो संज्ञा १	शब्द लिखिए-		
	मिठाइयों के नाम			
2.	दिनों के नाम			
3.	खेलने की वस्तुएँ			
4.	खाने की वस्तुएँ			
5.	पहनने की वस्तुएँ			
6.	देशों के नाम			



☆

☆

☆

## विलोम शब्द और चित्र मिलान गतिविधि

☆

☆

☆

☆

☆

☆

☆

☆

☆

☆

☆

☆☆

☆

 $\stackrel{\wedge}{\Rightarrow}$ 

☆

☆

☆

☆

☆

☆

☆

☆

☆

☆

**☆** 

☆

☆

☆

☆

☆

☆

☆

☆

☆

☆

☆

**☆ ☆** 

**☆ ☆** 

☆


☆

☆

☆

☆

नीचे दिए गए विलोम शब्दों और चिलों का मिलान करें।



☆

☆☆

☆ ☆ ☆

 $\stackrel{\wedge}{\bowtie}$ 

☆ ☆

☆

☆ ☆

☆

☆

**☆ ☆** 

☆

☆

☆

☆

☆

☆

☆

☆☆

 $\stackrel{\wedge}{\boxtimes}$ 

 $\stackrel{\wedge}{\simeq}$ 

☆





<ul> <li>शब्द-समृह की सहायता से नीचे दिए गए शब्दों के दो-दो पर्यायवाची शब्द लिखि</li> </ul>	•	शब्द-समह	की	सहायता र	से नीचे	दिए	गा	गब्दों	के	दो-दो	पर्यायवाची	शब्द	लिख	ए-
---	---	----------	----	----------	---------	-----	----	--------	----	-------	------------	------	-----	----

सुबह	:	With resident Marketing Street, Co. Sec. Co. Sec	/	
उपवन	:			प्राचान <sub>रावि</sub> परातन मित्र
निशा	:			रात्रि पुरातन मित्र वाटिका देह बगीचा
तन	:	and particular to comment of the formatter of	9	सवेरा काया प्रातः
पुराना	:			दोस्त रात
सखा	:			0

 नीचे दी गई पहेलियों का मिलान उनके उत्तर वाले चित्रों से कीजिए। चित्र के दो नाम भी लिखिए-

पहेली

रात में नभ पर आ जाता हूँ, मैं शीतलता फैलाता हूँ।

कीचड़ में मैं खिलता हूँ, सबसे सुंदर दिखता हूँ।

सच्चा साथी मैं कहलाऊँ, तुमको कितना ज्ञान दिलाऊँ। चित्र







नाम

☆

☆

☆

☆ ☆ ☆

☆

☆

☆

☆ ☆ ☆

☆☆

☆

☆

☆

☆

☆

**☆** 

☆ ☆

☆

☆ ☆

4

☆

☆

☆

☆

☆

☆

☆

☆

☆

☆

☆

☆

☆

☆

 $\stackrel{\wedge}{\boxtimes}$ 

☆

☆

☆

☆

☆

☆

**☆** 

 $\stackrel{\wedge}{\square}$ 

☆

☆

☆

☆

 $^{\diamond}$ 

☆

☆

 $\stackrel{\wedge}{\simeq}$ 

उपयुक्त शब्द भरकर अनुच्छेद पूरा कीजिए तिरंगा झंडा					
211	चक्र	सम्मान	तिरंगा	चौबीस	
हरा					
केसरिया	संदेश	राष्ट्रीय	खुशहाली	शान	
	185				
सफेद	शांति	तीन	वीरता	प्रगति	
हमारे देश के झंडे का नाम है। यह					
हमारा झंडा है। इसमें रंग हैं।					
सबसे ऊपर रंग है, बीच में					
और सबसे नीचे है। झंडे का					
केसरिया रं	ग	का है।	तिरंगे का र	सफेद	
रंग	का	देता है	। इसका ह	हरा रंग	
हमारी	और	समृद्धि को	दर्शाता है।	सफ़ेद	
रंग के बीच	य में एक		इसमें		
तीलियाँ हैं	। यह हमें	कर	ने का संदेश	दता है।	
तिरंगा झंड	ा हमारे दे	श की	है। ह	में अपने	
झंडे का	करन	ा चाहिए।			

\*\*\*\*\*\*\*\*

**\*\*\*\*\*\*\*\*\*\*\*\*\*\*\*** 

☆

☆
☆
☆
☆

 $^{\diamond}$ 

☆

☆

☆

☆

☆

☆

 $\stackrel{\wedge}{\Rightarrow}$ 

☆

☆

☆

 $\stackrel{\wedge}{\simeq}$ 

☆

☆

☆

☆

 $\stackrel{\wedge}{\Rightarrow}$ 

☆

☆

☆ ☆

☆

☆

☆

☆

 $\stackrel{\wedge}{\Rightarrow}$ 

☆

☆



Monkeys love to play around. Monkeys live on trees. They have a long tail. They love to eat bananas. A group of monkeys is called troop.



- Where do the monkeys live?
  - a) trees b) den c) kennel
- What does monkeys like to eat?
  - a) fish b) banana c) orange
- 3. What is a group of monkey called?
  - a) bunch b) pride c) troop
- Monkeys have a long \_\_\_\_\_\_\_.
  - a) Nose b) tail c) arm

https://whatlothourl.com



☆

☆

**☆ ☆** 

☆

 $\stackrel{\wedge}{\Rightarrow}$ 

☆

☆

☆

☆

☆

☆

 $\stackrel{\wedge}{\Rightarrow}$ 

☆

☆

 $\stackrel{\wedge}{\bowtie}$ 

☆

☆

☆

☆ ☆

 $\stackrel{\wedge}{\bowtie}$ 

☆

☆

 $\stackrel{\wedge}{\square}$ 

☆

☆

 $\stackrel{\wedge}{\square}$ 

 $\stackrel{\wedge}{\Rightarrow}$ 

☆

 $\stackrel{\wedge}{\boxtimes}$ 

☆

☆☆

☆

 $\stackrel{\wedge}{\square}$ 

☆

☆

 $\stackrel{\wedge}{\bowtie}$ 

☆

☆

☆ ☆

☆

 $\stackrel{\wedge}{\bowtie}$ 

☆

☆

 $\stackrel{\wedge}{\square}$ 

☆ ☆

☆ ☆

☆ ☆

# Match the Antonyms

 $\stackrel{\wedge}{\Rightarrow}$ 

☆

☆

 $\stackrel{\wedge}{\Rightarrow}$ 

☆

☆

☆

 $\stackrel{\wedge}{\square}$ 

☆

☆

☆

☆

☆

☆

☆

☆

☆

☆

☆

☆

☆ ☆

☆

 $\stackrel{\wedge}{\square}$ 

☆

☆

 $\stackrel{\wedge}{\square}$ 

☆

☆

 $\stackrel{\wedge}{\square}$ 

 $\stackrel{\wedge}{\Rightarrow}$ 

☆

☆

**☆ ☆** 

☆

☆

 $\stackrel{\wedge}{\Rightarrow}$ 

☆

☆

 $\stackrel{\wedge}{\Rightarrow}$ 

☆

☆ ☆

 $\stackrel{\wedge}{\Rightarrow}$ 

☆

 $\stackrel{\wedge}{\square}$ 

☆

☆

 $\stackrel{\wedge}{\Rightarrow}$ 

☆

☆ ☆

awake	open
close	together
front	asleep
alone	back
happy	found
cold	big
little	sad
lost	hot



 $\stackrel{\wedge}{\simeq}$ 

 $\overset{\wedge}{\sim}$ 

☆ ☆

☆

 $\stackrel{\wedge}{\boxtimes}$ 

☆

☆

☆

☆ ☆

☆

☆

☆ ☆

 $\stackrel{\wedge}{\Rightarrow}$ 

☆





Choose and write the correct interjection to match each picture.

Yippee! This is great fun.

Hurray, we won!

Ouch!

Oh no! It's starting to rain.

Mmm, that cake was delicious!

Cheerio! It's time to leave.

☆ ☆ ☆

☆ ☆

1.



2.




3.




4.



5.



6.





# Fill in the blanks with the prepositions given in the box :

in, on, under, over, behind, beside, between, in front of

1.	The cat is	the bench.



2. The ball is \_\_\_\_\_ the bat.



3. The boy is \_\_\_\_\_ the car.



4. The books are \_\_\_\_\_ the box.



5. The shoes are \_\_\_\_\_ the table.



6. The girl is \_\_\_\_\_ the book.



7. My dog jumped \_\_\_\_\_ the box.



8. The ball is \_\_\_\_\_ the boxes.





☆

☆

☆

 $\stackrel{\wedge}{\bowtie}$ 

**☆** 

☆ ☆

**☆** 

**☆ ☆** 

☆

☆

☆ ☆

☆

☆

☆

☆ ☆

☆

☆

\(\frac{\dagger}{\dagger}\)

☆

☆

☆☆

☆

☆☆

☆

☆

☆

☆

☆

☆

☆

☆





☆

☆

**☆ ☆** 

☆

☆

☆

☆

 $\stackrel{\wedge}{\boxtimes}$ 

· ☆ ☆ ☆

☆

 $\stackrel{\wedge}{\Rightarrow}$ 

☆

☆

☆

**☆ ☆** 

 $\stackrel{\wedge}{\Rightarrow}$ 

☆

☆

☆

**☆ ☆** 

☆

 $\stackrel{\wedge}{\Rightarrow}$ 

☆

☆

M

D

Y

Solve the crossword puzzle using the clues.

## Across

- 1. Extraction of salt from sea water.
- 2. Changing of water vapour into water.
- 3. Body releases this.
- 4. They bring rain.
- Clothes dry faster during this type of weather condition.



- 6. Amount of water vapour in the air.
- 7. Tiny drops of water on leaves.
- 8. Blanket of air.
- 9. Changing of water into vapour.



**☆ ☆** 

☆

 $\stackrel{\wedge}{\Rightarrow}$ 

☆

☆

☆

☆

☆

☆

 $\stackrel{\wedge}{\Rightarrow}$ 

☆

☆☆

☆

 $\stackrel{\wedge}{\boxtimes}$ 

☆ ☆

☆

☆

☆

☆

☆

☆

 $\stackrel{\wedge}{\Rightarrow}$ 

☆

 $\stackrel{\wedge}{\boxtimes}$ 

 $\stackrel{\wedge}{\Rightarrow}$ 





- Read the following list of instructions and draw a smiley against those that help in keeping our environment clean and healthy.
  - 1. We must sweep and mop our house once a month.
  - 2. We must dust and clean our shelves and cupboards regularly.
  - 3. We must wipe our table after every meal.
  - 4. We must throw food particles on the floor and not in the dustbin.
  - 5. We must clean the spider-webs off our ceilings regularly.
  - 6. Food particles on the ground attract household pests like cockroaches, etc.
  - 7. All the drains should be kept uncovered.
  - 8. Food kept in the open and uncovered is very good for us.
- Draw a line and take the following wastes to the right garbage bin.



Wet garbage bin

Old newspaper
Empty glass bottles
Left-over food
Vegetable peels
Old and broken wires
Polythene bags
Broken iron handle
Broken plastic toys



☆

☆

☆

☆

☆

☆

☆

☆

☆

☆

☆

☆ ☆

☆

☆ ☆

☆ ☆ ☆

☆

. ☆ ☆



☆

**☆** 

 $\stackrel{\wedge}{\Rightarrow}$ 

☆

☆

☆ ☆

☆ ☆ ☆ ☆

4

☆ ☆ ☆ ☆

☆ ☆ ☆





Sports symbols are used to represent a game. Here are some sports symbols.
 Identify the sports they represent and write under them.

· **☆ ☆ ☆ ☆** 

☆

☆

\( \frac{\dagger}{\dagger} \)



\*\*\*\*\*\*\*\*\*\*

 $\stackrel{\wedge}{\bowtie}$ 

☆ ☆

☆

☆ ☆

☆☆

☆

 $\stackrel{\wedge}{\bowtie}$ 

**☆ ☆** 

**☆ ☆** 

☆

☆☆

☆☆

☆

☆

 $\stackrel{\wedge}{\square}$ 

 $\stackrel{\wedge}{\Rightarrow}$ 

☆

**☆ ☆** 

☆

☆ ☆ ☆

**☆ ☆** 

 $\stackrel{\wedge}{\bowtie}$ 

☆

☆ ☆ ☆

☆ ☆

☆ ☆

**☆ ☆** 

☆ ☆ ☆

☆ ☆

## Match the following

\*\*\*\*\*\*\*\*\*\*

\*\*\*\*\*\*\*\*\*\*

Сору

Paste

Cut

Undo

Redo

Save

Open

Print

Ctrl + X

 $\stackrel{\wedge}{\Rightarrow}$ 

☆

☆

☆

☆

☆

☆

**☆ ☆** 

**☆ ☆** 

☆ ☆

☆ ☆ ☆

☆

**☆** 

☆

☆

☆

☆

☆ ☆ ☆ ☆
☆

 $^{\diamond}$ 

☆ ☆

☆

☆

**☆ ☆** 

☆

☆

☆ ☆

☆

Ctrl + Y

Ctrl + Z

Ctrl + C

Ctrl + P

Ctrl + V

Ctrl + S

Ctrl + O

☆

☆

 $\stackrel{\wedge}{\simeq}$ 

☆

☆ ☆ ☆ ☆
☆

☆

 $\stackrel{\wedge}{\square}$ 

## **Telling time Worksheet**

Write the time.

1 a.



1 b.



☆

2 a.




2 b.



3 a.



3 b.



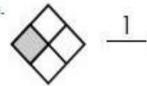
 $\stackrel{\wedge}{\Leftrightarrow}$ ☆

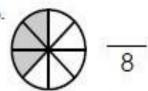
☆ ☆

## Fractions

What fraction of each shape is shaded? Write the missing numerator or denominator for each.

a.







☆

☆

☆

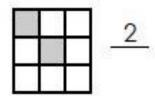
☆

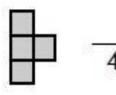
 $\stackrel{\cdot}{\not}$ 

☆ ☆ ☆

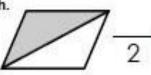
☆ ☆ ☆  $\stackrel{\wedge}{\Leftrightarrow}$ ☆ ☆ ☆ ☆ ☆ ☆ ☆ ☆ ☆ ☆ ☆ ☆  $\stackrel{\wedge}{\square}$ ☆ ☆ ☆  $\stackrel{\wedge}{\simeq}$ ☆ ☆ ☆ ☆  $\stackrel{\cdot}{\not}$  $\stackrel{\wedge}{\square}$ ☆ ☆

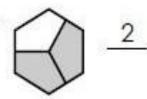


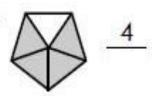


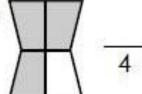


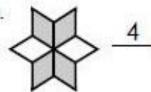








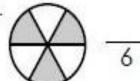





☆

☆





\*\*\*\*\*\*\*\*



2

☆ ☆ ☆ ☆

☆ ☆  $\stackrel{\wedge}{\square}$ ☆ ☆ ☆ ☆ **☆ ☆** 

☆

☆

# t

☆

☆

☆ ☆

 $\wedge \wedge \wedge \wedge \wedge \wedge \wedge$ 

☆

☆

☆

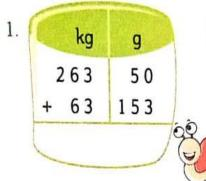
☆

☆

☆

## Addition and Subtraction of Measurement

## Add the following quantities.



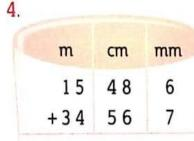
2.	km	m
	48	480
	+19	168

3.	L	mL
	7 5	300
	+48	284

☆

**☆☆☆☆☆☆☆** 

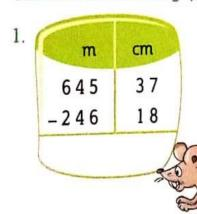
☆



	kL	L	mL
	3 5	606	248
+	462	150	783

3.

## Subtract the following quantities.



kg	g	
48	360	
-23	142	

2.

L	mL
293	435
-153	256

4.	km	m
	8 5	128
	-36	142

456	1 9 0
	100000000000000000000000000000000000000
<b>-50</b>	2 8

kL	L
706	253
-172	312



